



8" Diameter Extruded Aluminum Cylinder* **EZ5 Mounting System**

Surface, Pendant or Wall Mount Incandescent

SPECIFICATIONS

Cylinder: Extruded aluminum 6063-T5, .090" thick.* See finish note.

Reflector Spun aluminum alloy 3002. Electro-chemically processed to provide specular finish.

Lamp Incandescent, up to 300w PAR lamps (by others).

Lamp Holder High heat porcelain, 4 KV rated with nickel plated copper screw shell, spring loaded center contact, lamp grips, SF-2 leads (200° C). Impregnated gasket.

Canopy Set: (Pendant Mount) 0-45° hang straight for 3/8" x 12" long steel pipe standard length with P2 accessory. Other lengths available. Finished to match housing.**







Surface Mount: Aluminum 5/32" thick EZ5 splice box mounts to standard 4" octagonal junction box. Safety clip supports cylinder for hands free splice connection. Three #10-32 screws set 120° apart for twist and lock-up of cylinder to splice box. Supplied with quick-connect wiring harness. EZ5 design allows the contractor to install the fixture in 5 easy minutes or less. See illustration above. Finished same as housing. See finish note.

Wall Bracket Assembly: One-piece cast aluminum bracket /arm assembly with access plate for wire inspection. Cast aluminum, wall mounting plate with 1/4" thick neoprene gasket. Quick

disconnect wiring harness. Esco's EZ5 Mounting System allows the contractor to install the fixture in 5 minutes or less. Finished same as housing. See finish note.

Finish Detergent cleaned with iron phosphate and chromic acid rust inhibitor. Chip resistant powder urethane polyester coating, electro-static applied and baked. Standard colors black, white and bronze. Custom colors are available. Consult factory or sales representative.

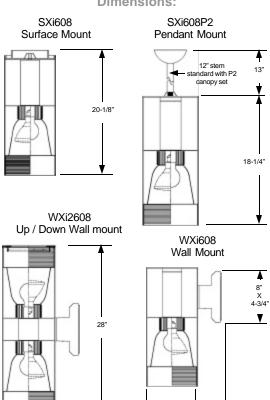
Labels Pendant mount suitable for damp location; wall mount suitable for wet location: surface mount suitable for wet location under covered ceiling. ETL, CETL and I.B.E.W. labeled.

Fixture Warranty The fixture mechanics are guaranteed to be free from defective material and workmanship, under normal installation and operating conditions, for ten years from date of shipment from the factory. See General Terms and Conditions. Photometric Information Contact factory.

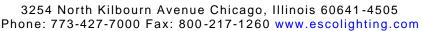
SPECIFICATIONS SUBJECT TO CHANGE WITHOUT NOTICE



Dimensions:







^{*}U.S. Patent No. D570035

^{**}Canopy set for indoor applications only; contact factory for other applications and designs.







8" Diameter Extruded Aluminum Cylinder* EZ5 Mounting System

Surface, Pendant or Wall Mount Dimmable Energy Efficient LED Lamp

HOW TO ORDER

Catalog Number Mounting System

SXi608 Surface Mount
SXi608P2 Pendant Mount
WXi608 Wall Mount

WXi2608 Up / Down Wall Mount

EXAMPLE: SX618FBLFP224 = 8" diameter cylinder, mini-groove black baffle, fuse and fuse holder, pendant mount with 24" stem, textured black

OPTIONS AND ACCESSORIES

Pendant Mount Suffix
P2=12" long stem (standard)
P2X="X" is custom stem length
EXAMPLE: P224= 24" long stem.



EZ5 Wall Mount Change Prefix S to W.



Photo Control Suffix Catalog # With








Mini-Groove Black Baffle Replace 60 in catalog number with 61



Louver Guard
Suffix catalog number with LG2.



Color Suffix Catalog Number With

W= White

BZ= Bronze





